



Fort Harrod Area Heritage Craft Camp

October 25-26, 2024



To register complete registration form and mail with payment to: **Boyle County Extension** 99 Corporate Dr.



(Must be postmarked by deadline, September 30th)

Cooperative Extension Service Agriculture and Natural Resources

MARTIN-GATTON COLLEGE OF AGRICULTURE, FOOD AND ENVIRONMENT



General Information

What is Heritage Skills Craft Camp?

A fun-filled weekend of craft classes, door prizes, food and lots of fellowship!

Who is invited?

Everyone is invited! Anyone interested in learning new skills! You do not have to be an Extension homemaker. Please note that classroom space is allotted for scheduled classes only. We ask that anyone not in class, please do not disturb the scheduled classes.

<u>When is it?</u> October 25-26, 2024

8:00 a.m 9:00 a.m	Registration
9:00 a.m. – 12:00 p.m	Classes
12:00 p.m 1:00 p.m	Lunch
1:00 p.m 5:00 p.m	Classes

Where will it be held?

Boyle County Extension Office 99 Corporate Drive Danville, KY 40422

What is the cost?

- \$15 registration fee includes refreshments, and chance for door prizes
- Individual class fees are separate
- \$10 fee of lunch per day (Optional)

Registration

- Only individuals who are pre-registered may attend.
- Fill out this paper copy and mail to the Boyle County Extension Office along with payment. No refunds will be made after the deadline.
- No changes to registration will be made after the deadline.
- No late registrations will be accepted after the deadline.
- Deadline to register and pay is September 30, 2024.

Thanks to our instructors:

Anna Boggess Alethea Bruzek Regina Graham Charlotte Hammond Julie Johnson

Thelma Mills Debbie Morris Cynara Switzer Vikki Rehberg

Nancy Lindsay

Class Skill Levels

Beginner: Those who may be a first time student with little or no experience.

Intermediate: Those who are knowledgeable in a craft but are limited in experience.

Advanced: Recommended for those who have knowledge of the project and have had completed similar projects in the past with little assistance.

All Levels: Skill level can range from Beginner to Advanced.

Fort Harrod Area Extension

Offices & Agents

Anderson County 1026 County Park Road Lawrenceburg, KY 40342 (502) 839-7271 Jessamine County Sara Haag 95 Park Drive Nicholasville, KY 40356 (859) 885-4811 <u>sara.haag@uky.edu</u>

Boyle County Alethea Bruzek 99 Corporate Drive Danville, KY 40422 (859) 236-4484 a.price@uky.edu

Franklin County Carla A. Carter 101 Lakeview Court Frankfort, KY 40601 (502) 695-9035 Carla.graham@uky.edu

Garrard County Kayla Lunsford 1302 Stanford Street Lancaster, KY 40444 (859) 792-3026 Kayla.lunsford@uky.edu Lincoln County Jody Paver 104 Metker Trail Stanford, KY 40484 (606) 365-2459 jody.paver@uky.edu

Mercer County Tara Duty 1007 Lexington Road Harrodsburg, KY 40330 (859) 734-4378 tara.duty@uky.edu

Woodford County Hannah Thornsberry 184 Beasley Road Versailles, KY 40383 (859) 873-4601 hannah.thornsberry@uky.edu

<u>Please pay attention to class</u> <u>descriptions, and especially:</u>

- Student limits.
- Supply requirements.
- Required work prior to camp.

• Some classes teach the basic steps and you may not complete a finished product in class.

• For projects requiring a glue gun please bring a protective holder for the glue gun.

Sewing Classes:

Make sure sewing machine has a power cord, foot control, owner's manual, extra needles, and is in good working condition. Basic sewing kit includes scissors, seam ripper, tape measure, straight pins, and any other sewing tools that you normally use.

Other Reminders:

- As a courtesy to your neighbors, please remember to mute your cell phone during class.
- No glitter
- If the class has less than 5 people enrolled, it is up to the teacher whether the class will be held.

Friday 9:00 a.m.-12:00 p.m.

Class #1 Rope Bowl/Placemat/Coaster 9:00a-12:00p

Description: Varying sizes of bowls, placemats or coasters using ¼" or 3/8" rope. Rope will be provided. *Basic knowledge of sewing and use of personal sewing machine needed*

Price: \$20.00 **Class Limit:** 10

Instructor: Regina Graham *Skills Level:* Beginner **Time:** 3 Hours

Supplies Needed:

Sewing machine with zigzag capabilities; #14 denim needle; all purpose or cotton thread; (5) straight pins. *Optional: fabric glue for embellishments if desired.*

Class #5

Snap Bag

Description: Participants will make a small bag that magically snaps closed! Size is 6" x 5.5".

Price: \$12.00 *Class Limit:* 12

Instructor: Thelma Mills *Skills Level:* Intermediate Time: 3 HR *Supplies Needed:*

Sewing machine and basic sewing supplies, zig-zag stitch needed, (2) fat quarters, sharp fabric scissors, paper scissors. Fusible fleece and metal tape provided by instructor.

(Must be able to operate your own sewing machine.)

Class #9

Itsy Bitsy Bag

9:00a-12:00p

Description: The itsy bitsy bag is a 2 1/2 inch finished cube. They are fun and easy to make. You will be quilting, putting in a zipper, and finishing to make a bag with a clip. Kits will be provided. Extra kits will also be available for purchase.

<i>Price:</i> \$10.00	Class Limit: 15	
Instructor: Nancy Lindsay	Skills Level: Beginner	Time: 3 Hours

Supplies Needed:

Sewing machine with zipper foot and zigzag capability. Sewing supplies, clips are handy. (*Must be able to operate your own sewing machine.*)





9:00a-12:00p



Folk Art Candle Mat

9:00a-12:00p

Description: Seven-inch wool mat with decorative and traditional Class Limit: 15 *Instructor:* Charlotte Hammond | *Skills Level:* All Levels Time: 3 Hours

Supplies Needed:

Price: \$15.00

Kit will be provided which includes: wool, embroidery floss, and needle.

Class #18

Pin Weaving

Description: Make whimsical designs with various fibers!

Class Limit: 12 *Price:* \$5.00

Skills Level: All Levels | Time: 2 Hours **Instructor:** Alethea Bruzek

Supplies Needed: -Kit will be provided.

embroidery stitching. Colors will vary.

Friday 1:00 p.m.-5:00 p.m.

Class #8

Beginning Embroidery

1:00p-5:00p

Description: The participant will learn 10-12 basic stitches to complete a sampler on a flour sack tea towel.

Price: \$15.00 Class Limit: 10 Instructor: Vikki Rehberg *Skills Level:* Beginner Time: 4 Hours

Supplies Needed:

Students will need small scissors or snips. Kit provided includes needle, threading aid, floss, hoop, and towel.

Class #10

Woven Fabric Bowl

Description: Participants will make a small woven bowl.

Price: \$12.00 Class Limit: 12	<i>ce:</i> \$12.00 <i>Class Limit:</i> 12
--------------------------------	---

Instructor: Thelma Mills Skills Level: Intermediate Time: 4 Hours

Supplies Needed:

Will need to bring sewing machine and basic sewing supplies. Thread to match or contrast with your fabric. (4) 15-inch

squares of fabric in colors desired for your bowl. Pattern and interfacing provided. (Must be able to operate your own sewing machine.)



1:00p-5:00p



9:00a-12:00p



Class #12 Chunky Pumpkin (Finger Knitted)

Description: No knitting experience needed. Pumpkin knitted by using fingers. Sizes vary depending on personal preference. One skein of chunky yarn will make 1 large pumpkin or 2 small.

Price: \$10.00 Class Limit: 10

Time: 3.5 HRS *Skills Level:* Beginner *Instructor:* Regina Graham

Supplies Needed:

1 skein of chunky yarn which can be purchased at Hobby Lobby.

Polyfil or scrap quilt batting, small piece of wood for stem.

Beads, raffia, or rope for desired decoration. Hot glue gun and sticks-(a few will be available to use).

Friday 1:00 p.m.-3:00 p.m.

Mini Fabric Christmas Tree Class #2 1:00p-3:00p

Skills Level: Beginner

Description: 12-16 inches tall, construct base and dowel rod tie fabric strips.

Price: \$5.00

Class #4

Class Limit: 12

Instructor: Becki Justice

NO Supplies Needed: Everything provided. If you have scissors you can bring.

Paint Roller Snowman

1:00p-3:00p

Time: 2 hr

Description: Learn to make an adorable winter decoration using a paint roller!			
Price: \$7.00 Class Limit: 12			
Instructor: Cynara Perez-Switzer Skills Level: Beginner Time: 2 Hours			
Supplies Needed: All supplies included, please bring a hot glue gun and glue			
sticks if you have one, we will have a	few glue guns available to u	use.	

Class #25 Wreath Making-Fall/Christmas/Spring

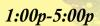
Description: Make your	own seasonal wreath	(Christmas/Winter)	
<i>Price:</i> \$15.00	Class Limit: 12		
Instructor: Julie Johnson	Skills Level: Beginner	Time: 2 Hours	
Supplies Needed:			
Evergreen wreath base,	flowers of choice.		167 ALEX











Class #7

Soft Tissue Box

Description: The finished bag is 9" x 5" x 3". It will hold a regular box of 2-ply tissues. You will learn to make an enclosed opening and put in a zipper. Kits will be provided.

Price: \$10.00

Instructor: Nancy Lindsay Skills Level: Beginner Time: 2 HR

Class Limit: 15

Supplies Needed:

Sewing machine with zipper foot and zigzag capability.

Basic sewing supplies. (Must be able to operate your own sewing machine.)

Friday 3:00 p.m.-5:00 p.m.

Folded Fabric Christmas Star

Time: 2 HR

3:00p-5:00p **Description:** Five-inch fabric ornament

Skills Level: All Levels

Class Limit: 10

Price: \$10.00

Class #6

Instructor: Charlotte Hammond

Supplies Needed: -None, all provided by instructor.

Class #11 Plastic Canvas Snowman Bookmark 3:00p-5:00p

Description: Make a fun, easy plastic canvas snowman bookmark!

Price: \$5.00 Class Limit: 20

Time: 2 HR Skills Level: All Levels **Instructor:** Cynara Perez-Switzer

Supplies Needed:

All supplies provided, if you have scissors bring them.

Class #28 Pillowcase

Description: This will make a standard pillowcase. Approximately 31-inches by 20-inches.

Price: \$15.00 Class Limit: 12 Skills Level: All Levels *Instructor:* Nancy Lindsay Time: 2 Hours

Supplies Needed:

Sewing machine with basic supplies. Extra kits available.









1:00p-3:00p

Saturday 9:00 a.m.-12:00 p.m.

Class #17

Weekend Scrapbook

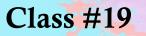
9:00a-12:00p

Description: Put together and just add pictures. Themes-baby, holidays, vacation, wedding, etc.

Price: \$15.00	Class Limit: 12	
Instructor: Julie Johnson	Skills Level: Beginner	Time: 2-3 HR

Supplies Needed:

12 x 12 scrapbook; glue tape/runner. All other materials provided by instructor. Pick your "theme" prior to class.



Class #3

Mug Tool Caddy

Description: With pockets on the inside and outside, this caddy fits over a coffee mug to hold pens, pencils, and all kinds of tools, sewing supplies, etc.

<i>Price:</i> \$20.00	Class Limit: 15	
Instructor: Nancy Lindsay	Skills Level: Intermediate	Time: 3 Hours

Supplies Needed:-(Must be able to operate your own sewing machine.) Sewing machine and basic sewing supplies. Kits will be provided.

Class #21 Quilt-as-you-Go Placemat 9:00a-12:00p

Description: Participant will make one or two 12-inch x 16-inch placemats.

<i>Price:</i> \$14.00	Class Limit: 12	
Instructor: Thelma Mills	Skills Level: Beginner	Time: 3 Hours

Supplies Needed: (Must be able to operate your own sewing machine.) Working sewing machine and basic sewing supplies. (2) fat quarters for backing. Jelly roll or 2.5-inch strips of your color palette (4) colors. Fusible fleece for two placemats will be provided.

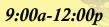
Rug Hooking

Description: Traditional rug hooking with wool Price: \$5.00 Class Limit: 10 *Instructor:* Alethea Price *Skills Level:* Beginner Time: 2 Hours Supplies Needed: All provided.





9:00a-12:00p





Extra kits will be available to purchase after class.

Saturday 1:00 p.m.-5:00 p.m.

Class #22 Folded Star Quilted Ornament 1:00p

1:00p-5:00p

Description: The participant will make a 3-inch no-sew quilted			
ornament with the option to add a personalized counted cross stitch.			
Price: \$10.00	Class Limit: 10		
Instructor: Vikki Rehberg	Skills Level: Beginner	Time: 3-4 Hours	
Supplies Needed:			
Applique pins size 12 ¾ inches. Instructor will provide kits with:			auting.
Material, Styrofoam ball, lace, Aida cloth.			

Class #24 Cathedral Windows Quilt Block 1:00p-5:00p

Description: Participants will make an 8 ½ inch quilt square.

Price:	\$10.00	Class Limit: 12		
			i	2

Instructor: Thelma Mills *Skills Level:* Beginner **Time:** 3-4 HR

Supplies Needed:

Sewing machine and basic sewing supplies, hand sewing needles, thread, scissors. Kit will be provided.

Class #27 Kite Quilt Block

1:00p-5:00p

Description: We will make (4) blocks. Each block makes a 12-inch Finished quilt block. (4) blocks is enough for a wall hanging.

<i>Price:</i> \$15.00	Class Limit: 12	
Instructor: Nancy Lindsay	Skills Level: All Levels	Time: 3 Hours

Supplies Needed:

Bring a 6 ½ -inch ruler to square block parts; sewing machine and basic sewing notions. Small iron would be helpful. Kits will be provided. Extra kits available if someone wants to make a baby quilt.



Saturday 1:00 p.m.-3:00 p.m.

Class #20 Twisted Thread Catcher 1:00p-3:00p

Description: 5-inch x 4-in		
<i>Price:</i> \$15.00	Class Limit: 15	
Instructor: Charlotte Hammond	Skills Level: All Levels Time: 2 Hours	5
Supplies Needed:		
Kit provided-colors vary.		

Class #26

Teacup Gnome

Description: Make a gnor			
<i>Price:</i> \$10.00	Class Limit: 15		
Instructor: Julie Johnson	Skills Level: Beginner	Time: 1 HR	
Supplies Needed:			(And and and and and and and and and and a

None.

Class #16 Mosai

Mosaic Coasters

Description: Learn the fascinating art of mosaics! We will begin a Mosaic coaster, which you will take home and grout after curing for 24 hours-grouting will also be demonstrated! You will design.

<i>Price:</i> \$10.00	Class Limit: 15				
Instructor: Cynara Perez-Switzer	Skills Level: Beginner	Time: 2 Hours			
<i>Supplies Needed:</i> All supplies included in kit provided by instructor.					



Saturday 3:00 p.m.-5:00 p.m.

Class #14

Wire Tree Sculpture

3:00p-5:00p

Description: We shall make a wire tree sculpture using beads, or buttons that will be approximately 6-10 inches tall.

<i>Price:</i> \$10.00	Class Limit: 15				
Instructor: Debbie Morris	Skills Level: Beginner	Time: 2 HR			

Supplies Needed:

Special beads or buttons. Pony beads, wire, base, and feet provided.





1:00p-3:00p

Class #15

Rustic Fabric Flower Pots

3:00p-5:00p

Description: (3) rustic fabric flowers in clay pots, 12-inches in height.					
<i>Price:</i> \$10.00	Class Limit: 12				
Instructor: Anna Boggess	Skills Level: All Levels	Time: 2 Hours			
Supplies Needed:					

(3) pieces fabric (need fat quarter or similar size). (3) pieces of contrasting fabric for centers; 6-inch squares; ruler; fabric scissors; glue gun/glue sticks; pencil.



Class #23 Woven Mug Rug or Bookmark 3:00p-5:00p

Description: Basic weaving class, done on a matboard loom. Will						
make a mug rug coaster or bookmark.						
Price: \$5.00	Class Limit: 15					
Instructor: Cynara Perez-Switzer	-Switzer Skills Level: Beginner Time: 2 HR					
Supplies Needed:						
All supplies included in kit provided by instructor.						

Check Selections and total. Copy totals to registration form on back.

Friday 9:00a-12:00p			Saturday 9:00a-12:00p						
Friday Morning	#	Name	Fee	Select		#	Name	Fee	Select
	1	Rope Bowl, Placemat, Coaster	\$20		Sat.	17	Weekend Scrapbook	\$15	
٦ Y	5	Snap Bag	\$12			19	Mug Tool Caddy	\$20	
/or	9	Itsy Bitsy Bag	\$10		Morning	21	Quilt-as-you-Go Place	\$14	
nin	13	Folk Art Candle Mat	\$15		ing	3	Rug Hooking	<i>\$</i> 5	
50	18	Pin Weaving	\$5		•4				
	Friday 1:00p-5:00p				Saturday 1:00p-5:00p				
	8	Beginning Embroidery	\$15			22	Folded Star Quilted	\$10	
	10	Woven Fabric Bowls	<i>\$12</i>			24	Cathedral Window	\$10	
	12	Chunky Pumpkin	\$10			27	Kite Quilt Block	\$15	
	Friday 1:00p-3:00p			Sat	Saturday 1:00p-3:00p				
Ŧ	2	Fabric Christmas Tree	\$5		Saturday	20	Twisted Thread Catcher	\$15	
ida	4	Paint Roller Snowman	\$7		lay	26	Teacup Gnome	\$10	
y Af	25	Wreath Making	\$15		Aft	16	Mosaic Coaster	\$10	
Friday Afternoon	7 Soft Tissue Box	Soft Tissue Box	\$10		Afternoon				
100	Friday 3:00p-5:00p			oon		Saturday 3:00p-	5:00	р	
D	6	Folded Fabric Christmas Star	\$10			14	Wire Tree Sculpture	\$10	
	11	Plastic Canvas Bookmark	\$5			15	Rustic Fabric Flower	\$10	
	28	Pillowcase	\$15			23	Woven Mug Rug	<i>\$</i> 5	
		Friday Lunch	\$10				Saturday Lunch	\$10	
	Friday Total ^{\$}					Saturday T	otal	\$	

Payment and registration form should be mailed to: Boyle County Extension, 99 Corporate Dr., Danville, KY 40422

Registration and Payment Instructions:

Checks are to be made payable to **Fort Harrod Area Homemakers** and mailed to: Boyle County Extension Office, 99 Corporate Dr., Danville, KY 40422.

Include front & back of registration form. Cash or check are acceptable forms of payment.

Fort Harrod Area Craft Camp Registration Form

Name:			
Address:			
City:	Sta	ite:	Zip:
E-Mail:		Phone:	
Homemaker Member: Ye	s <i>or</i> No	County:	
Registration Fee	\$\$ 15.00	<u>)</u>	
Friday Classes/lunch	\$		
Saturday Classes/lunch	\$		
GRAND TOTAL	\$		
<u>* Please make c</u>	heck out to the I	Fort Harrod A	rea Homemakers*
For Office Use Only:			
Date Received	Registrat	tion # Assigned _	
Check Amount \$	Check #	Received	Ву:
Under Pmt: \$		Over	Pmt: \$
Friday:	Lur	<u>nch</u>	
Chicken Salad on a	croissant, past	a salad & fru	iit & buckeye brownie
OR Chili, cheddar biscu	uit. homemade	coleslaw &	buckeve brownie
Saturday:			
	ıp, veggies & d	ip, chips, & 2	2 chocolate chip cookies
Vegetable beef sou 2 chocolate chip co	• ·	, crackers & a	assorted cheeses, &
Dietary Restrictions:			